

Data Sheet

Series 40 Axial Piston Pumps M46 HC EDC

For more than 40 years, Danfoss has been developing state-of-the-art components and systems for mobile machinery used in off-highway operations around the world. We have become a preferred supplier by offering the best of what really matters: The hardware inside your vehicle application.

The M46, along with the high-current control is is designed for quality and reliability and offers expanded functionality, greater total effciency, and easy installation.

The M46 high-current control option is PLUS+1® compliant.

PLUS+1® allows you to rapidly develop and customize electronic machine control. It opens up the future by combining machine controls and diagnostics in an integrated operating network.



Features

Designed for Durability and Flexibility

- Optimized for medium duty applications
- Single piece housing/end cap
- · Efficient axial piston design

Installation and Packaging benefits

- Worldwide Support
- Standard connector interfaces
- Compact, optimized packaging
- Low noise
- Single, bolt together tandem configurations

Wide Range of Options

- Optional integrated charge pump
- High pressure and charge relief valve
- Displacement limiters
- Variety of input shafts
- · Variety of auxiliary mounting pads

Wide Range of Options

- PLUS+1[®] Compliant control
- Consistent, flat and repeatable deadband
- Easier system compatibility
- Improved controllability

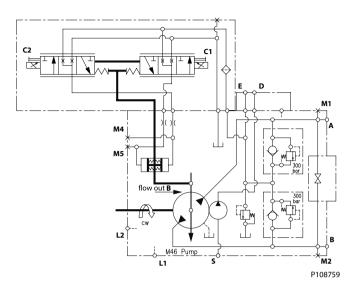
Comprehensive technical literature online at *powersolutions.danfoss.com*



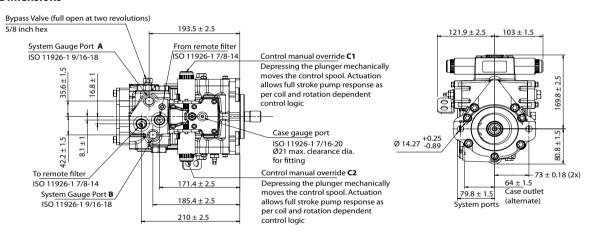
Technical Specifications

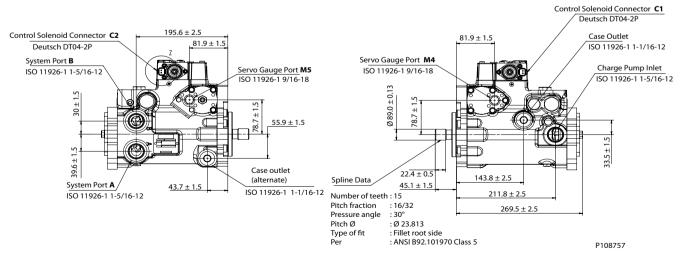
| Features | | Unit | M46 Single |
|------------------|---------------|---|-------------|
| | | | Pump |
| Displacement | | cm ³ /rev [in ³ /rev] | 45.9 [2.80] |
| Weight | | kg [lb] | 33 [73] |
| Input Speed | Minimum | min ⁻¹ (rpm) | 500 |
| | Rated | | 4000 |
| | Maximum | | 4100 |
| System Pressure | Max. Working | bar [psi] | 345 [5000] |
| | Pressure | | |
| | Max. pressure | | 385 [5585] |
| | Min. Low Loop | | 10 [145] |
| Control Pressure | Minimum @ | bar [psi] | 21.5 [312] |
| | corner power | | |
| Case Pressure | Continuous | bar [psi] | |
| | Maximum (cold | bar [psi] | 5.2 [75] |
| | start) | | |

Schematic



Dimensions





Danfoss can accept no responsibility for possible errors in catalogues, brochures and other printed material. Danfoss reserves the right to alter its products without notice. This also applies to products already on order provided that such alterations can be made without changes being necessary in specifications already agreed.

All trademarks in this material are property of the respective companies. Danfoss and the Danfoss logotype are trademarks of Danfoss A/S. All rights reserved.