ENGINEERING TOMORROW



Danfoss Cooling | EKE 400 Evaporator Controller

# Industrial refrigeration control **Easier than ever before**

The Danfoss EKE 400 Evaporator Controller is specifically designed for industrial and heavy commercial refrigeration systems, significantly reducing installation time and costs.

It helps achieve the optimal cooling mode and defrost sequence for efficient, safe, and trouble-free evaporator operation. The decentralized approach makes standardizing system design easier.



# Making evaporator control intuitive, faster and flexible

The new EKE 400 is specifically designed to control industrial refrigeration



The EKE400 is designed to get optimum performance from Danfoss valves and sensor which is part of the complete Danfoss solution for the evaporator subsystem.

It supports various configurations across wet return, defrost drain, liquid feed, and hot gas drain lines.

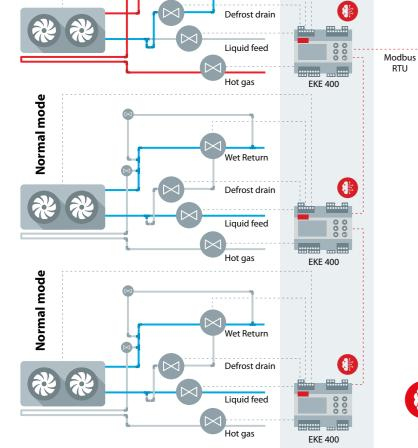




# 











The EKE 400 philosophy

# Improving job site efficiency

for the evaporator. EKE 400 variants cover a wide voltage range from 85–265V and frequency AC 50/60 Hz which reduces the number of variants you need to stock and bring to the job-site to cover various

Need to expand an installation with additional evaporators? No installed with each evaporator. The specific configuration of set-points



# Intuitive interface and setup wizard

# **Simplicity** – from setup to daily operation and service

The easy-to-use wizard enables quick setup of key parameters and correct valve selection for the specific applications. The wizard guides the user through the parameter settings and filters out irrelevant parameters based on actual selections and only shows parameters that are relevant based on previous selections. This approach ensures correct and reliable operation. The EKE 400 provides a multi-language menu and settings overview supports easy commissioning and hand-over documentation.

# Adapt to local conditions

- Multi-language menu commissioning can be done in one language and handed-over to customer in another language (English, Spanish, Portuguese or Chinese languages; more to come)
- Commissioning can be done in metric units and handed over to customer in imperial units – or opposite.
- Metric (Celsius (°C) and Kelvin (°K)) or Imperial units (Fahrenheit (°F) and Rankine (°R))
- Real Time Clock / 24 hour or AM/PM

# Quick setup wizard Def. start methods Filters out irrelevant parameters based on actual selections Def. start methods Def. start schedule Yes D15 Def. start methods Only shows parameters that are relevant based on previous selection Main switch is OFF Adapt to local conditions with multi-language menu

Def. stop methods Defrost sequence

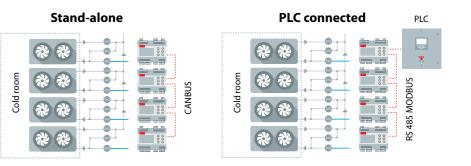
### **How it works**

# **Distributed control with PLC** or standalone - no problem

EKE 400 includes both MODBUS communication which allows integration to central third party equipment like PLC systems as well a CANBUS to manage internal communication between EKE 400 controllers.

With the MODBUS communication established to PLC, you can have read/write access to the most parameters in EKE 400, including set-points, alarm settings, valve opening degree, gas concentration etc.

EKE 400 controllers can also easily operate without a PLC. Multiple EKE 400 can be interconnected for signal sharing via integrated CANBUS. (defrost coordination, temperature sharing etc.)



### What's in it for me

# The superior benefits of the EKE 400 evaporator controller



### Improved job site efficiency

Up to 50% reduction of controls hardware, installation and commissioning costs for the evaporator due to distributed controls system.



### Intuitive interface and setup

Easy-to-use wizard enables quick setup of key parameters and correct valve selection for the specific applications.



# **Design flexibility**

Integrates with central PLC system as well as works without a PLC (standalone) if required.




### **Reliable operation**

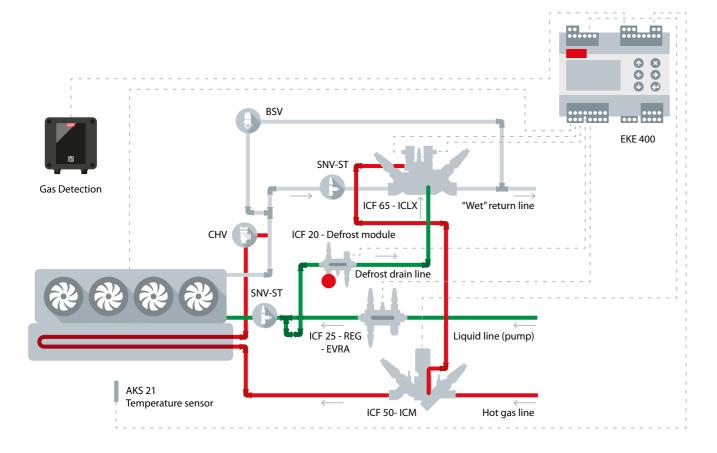
Standardized solution with predefined process sequences supports correct and reliable operation.

# **Complete evaporator station**

# EKE 400 is an important and intelligent part of your complete evaporator solution.

Consider EKE 400 as the very center of your evaporator solution. It will manage an optimal control of the complete evaporator including Danfoss industrial valves and sensors like gas detection, pressure and temperature sensors.

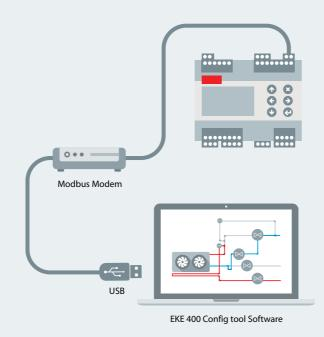




# **CoolConfig** ensures problem-free copying and storing of settings

The coolconfig tool allows the project engineer to generate the settings for the EKE 400s off-line and hand over the file to the commissioning engineer at the appropriate time for the installation on one or multiple EKE 400 controllers.

- Generate settings off-line on PC using CoolConfig tool
- Settings file can be copied to multiple EKE 400 units
- Copy of settings of EKE 400 units installed at job site can be stored on PC



# **Data and ordering**

Supply voltage	24 V AC +/-15% 50/60 Hz, 17 VA 24 V DC (20-60 V), 17 VA 230 AC (85-265 V) 50/60 Hz, 20 VA			
8 analog input	Pressure meauring: Ratiometric pressure transmitter type AKS 32R 1-5 volt pressure transmitter type AKS 32 0-20 (4-20) mA pressure transmitter type AKS 33			
	Temperature measurement Pt 1000 ohm/0 °C NTC - 86K from digital scroll / stream			
8 digital input	From contact function e.g. to: Start/stop of regulation Monitoring of safety circuits General alarm function			
	4 pcs. SPDT (8A)	AC-1: 6 A (ohmic) AC-15: 4 A (inductive)		
Relay output to capacity control	2 pcs. SPST (16A)	AC-1: 10 A (ohmic) AC-15: 3.5 (inductive)		
	2 pcs. Solid State. PWM for scroll - unload	Imax. = 0.5A Imin. = 50 mA. Leak<1.5 mA Not short-circuit protected		
2 Voltage output	0-10 V d.c. Ri = 1kohm Separate 24 V supply required			
нмі	Remote HMI, type MMIGRS2			
Data communication	MODBUS RS 485 for: Danfoss AK-SM 800 Third party equipment like e.g PLC			
	CANBUS Communication between EKE 400 units and HMI			
	-20 - 60 °C, During operations -40 - 70 °C, During transport			
Environments	20 - 80% Rh, not condensed			
	No shock influence / vibrations			
Enclosure	IP 20			
Weight	0,4 kg			
Mounting	DIN-rail			
Connection terminals	Max. 2.5 mm² multi core			
Approvals	EU Low Voltage Directive and EMC demands re CE-marking complied with LVD tested acc. EN 60730-1 and EN 60730-2-9 EMC-tested acc. EN61000-6-2 and 3 UL approval			

	Туре	Function	Operation		Supply voltage	Code number
	EKE 400	Evaporator controller		With HMI	230 V	080G5003
					24 V	080G5004
				Without HMI	230 V	080G5005
					24 V	080G5006
	MMIGRS2	Remote HMI		For front panel mounting	-	080G0294
		Cable between remote HMI and EKE 400		L =1.5 m, 1 pcs.		080G0075
		Cable between remote nivii and ENE 400		L = 3.0 m, 1 pcs.		080G0076



# Let's talk

At Danfoss, we believe that long-term business relationships start with a conversation.

- To understand your situation
- To learn how we can meet your needs
- To give you confidence in our solutions

So contact your local Danfoss representative

- and let's talk.

# Coolselector®2 application tool

The Coolselector®2 provides a – EKE400 relevant text inserted – In addition, the tool offers specific sales/order codes and easy access to consult Danfoss Industrial Refrigeration experts for advice.



# **Support Tools**

for Professionals (TBD)



### Hexact:

Plate heat exchanger design and configuration tool



### 3D CAD symbols:

Download symbols and illustrations



### IR App:

Complete overview of spare parts and service kits



# IR Application Tool:

How a two-stage ammonia plant works



### Application Handbook:

How to select control methods for different refrigeration systems

# **Training** for Professionals



### Danfoss Learning

Your personal learning portal is fast, easy and always accessible. www.learning.danfoss.co.uk

# Follow us in **Social media**



# LinkedIn:

http://linkedin.com/ showcase/DanfossCool



# YouTube:

http://youtube.com/c/ DanfossCool



# Twitter:

http://twitter.com/ DanfossCool



## Instagram:

http://instagram.com/ DanfossCool

Danfoss can accept no responsibility for possible errors in catalogues, brochures and other printed material. Danfoss reserves the right to alter its products without notice. This also applies to products already on order provided that such alterations can be made without subsequential changes being necessary in specifications already agreed. All trademarks in this material are property of the respective companies. Danfoss and the Danfoss logotype are trademarks of Danfoss A/S. All rights reserved.