

Data Sheet

Danfoss Ally™ Radiator Thermostat

Application







Danfoss Ally™ Radiator Thermostat is a connected radiator thermostat for residential use.

Danfoss Ally™ Radiator Thermostat is battery powered, compact and easy to operate with a manual hand wheel and single button. Danfoss Ally™ Radiator Thermostat is a Zigbee Certified Product, compatible with Danfoss Ally Gateway™ and with third party certified systems using Zigbee technology.

Danfoss Ally $^{\text{m}}$ Radiator Thermostat is easy to install, in just 30 seconds! Adapters are available for all thermostatic valves manufactured by Danfoss and most other radiator valve manufacturers.

Features:

- Programming and control via ZigBee gateway
- Energy savings
- · Easy to install
- Easy to operate
- · Manual mode
- · Open-window function
- PID Accurate temperature control
- · Adaptive learning
- Easy to read LCD display
- Display rotation -180 degrees
- Min./max. temp. range
- · Child lock
- Frost protection
- · Valve exercise function
- · Backlit display
- Battery life time up to 2 years
- · Visual warning of low battery
- Software upgradeable

© Danfoss | FEC | 2020.07 Al319043912283en-000103 | 1



Specifications

Thermostat type	Programmable electronic radiator valve controller		
Recommended use	Residential (pollution degree 2)		
Actuator	Electromechanical		
Display	LCD with white backlight		
Software classification	A		
Control	PID		
Power supply	2 x 1.5 V alkaline AA batteries		
Power consumption	3 mW in standby, 1.2 W when active		
Trasmission Frequency / Power	2,4 GHz / < 40 mW		
Battery life	Up to 2 years		
Low battery signal	Battery icon will flash in display.		
Ambient temperature range	0 to 40 °C		
Transportation temperature range	-20 to 65 °C		
Maximum water temperature	90 °C		
Temperature setting range	5 to 35 ℃		
Clock accuracy	+/- 10 min/year		
Spindle movement	Linear, up to 4.5 mm, max. 2 mm on valve (1 mm/s)		
Noise level	<30 dBA		
Safety classification	Type 1		
Open-window function	Activated at temperature decrease or by ZigBee command		
Weight (incl. batteries)	198 g (with RA adapter)		
IP class	20 (not to be used in hazardous installations or in places where it will be exposed to water)		
Integrations*	Partner API, Google Assistant, Amazon Alexa		
Approvals, markings etc.	C E Zigbee groter groter		

^{*} Requires Danfoss Ally™ Gateway



Accessories

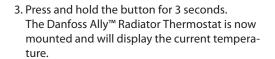
Adapter type	Code no.	Adapter	Valve
For Danfoss RA valves	014G0251		
For valves M30 x 1,5 (K)	014G0252		
For Danfoss RAV valves	014G0250		34
For Danfoss RAVL valves			
For Danfoss RTD valves	014G0253		
For M28 valves: - MMA - Herz - Comap	014G0264		
For Orkli valves	014G0257		
For Caleffi and Giacomini valves 014G0263 (Both adaptors supplied)			
	330203		

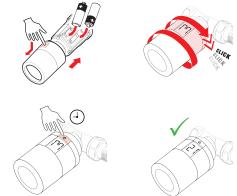
© Danfoss | FEC | 2020.07 Al319043912283en-000103 | 3



Mechanical Installation

- 1. Start by mounting the appropriate adapter. Identify the needed adapter from the table on pg 3.
- Insert the batteries, then mount the thermostat onto the adapter by turning it until you hear a click.





Measuring the room temperature

Danfoss Ally™ Radiator Thermostat is measuring the temperature with multiple built-in sensors to ensure accurate control. Based on these readings the room temperature is calculated for an area approx. 20 cm in front of the display. This allows Danfoss Ally™ Radiator Thermostat to control the actual room temperature very accurately.

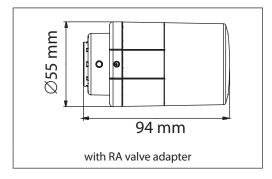
Be aware that sources of cold or heat, e.g. fireplace, direct sun or draft, might affect the function of Danfoss Ally™ Radiator Thermostat.

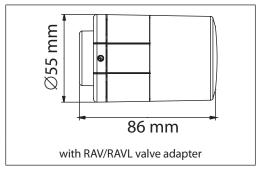


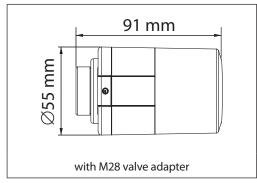
Note! The displayed temperature is always the set temperature, not the actual room temperature.

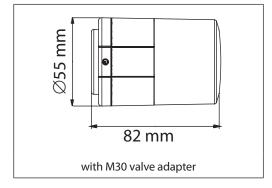


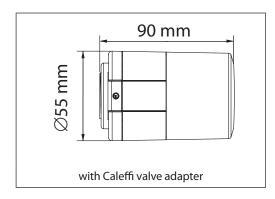
Dimensions

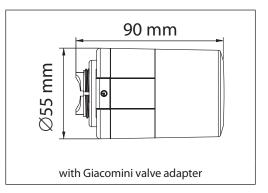












Danfoss A/S

Heating Segment • danfoss.com • +45 7488 2222 • E-Mail: heating@danfoss.com

Danfoss can accept no responsibility for possible errors in catalogues, brochures and other printed material. Danfoss reserves the right to alter its products without notice. This also applies to products already on order provided that such alterations can be made without subsequential changes being necessary in specifications already agreed.

All trademarks in this material are property of the respective companies. Danfoss and all Danfoss logotypes are trademarks of Danfoss A/S. All rights reserved.