
ESBE Series VRG 3 & 4-Way Mixing & Diverting Valves





Applications:

Ordering Information:

3-Way Valve, Series 131

integrated controls.

	C 1	C	C -1	Replaces			
Code No.	Size	Connection	Cv ¹	Code No.	Series		
193B1500	1⁄2″		2.9	065B8970	3MG 15-2.5		
193B1501	3⁄4″		4.7	065B8971	3MG 20-4		
193B1502	3⁄4″] [7.3	065B8950	3MG 20-6.3		
193B1503	1″	Female	7.3	065B8972	3MG 25-8		
193B1504	1″	NPT	11.7	065B8968	3MG 25-12		
193B1505	1-1⁄4″] [18.7	065B8969	3MG 32-18		
193B1506	1-1⁄2″		29.3	065B8953	3 G 40		
193B1507	2″		46.8	065B8954	3 G 50		

4-Way Valve, Series 141

~	<i>c</i> .		a 1	Replaces			
Code No.	Size	Connection	Cv ¹	Code No.	Series		
193B1531	3⁄4″		4.7	065B8982	4MG 20-4		
193B1532	3⁄4″		7.3	065B8983	4MG 20-6.3		
193B1533	1″	Female	11.7	065B8984	4MG 25-8		
193B1534	1-1⁄4″	NPT	18.7	065B8991	4MG 32-12		
193B1535	1-1⁄2″		29.3	065B8979	4 G 40		
193B1536	2″		46.8	065B8980	4 G 50		
193B1537	3⁄4″		2.9	065B8967	4MG 20-2.5		
193B1538	1″	Female Solder	7.3	065B8990	4MG 25-6.3		
193B1539	1-1⁄4″		13.9	065B8991	4MG 32-12		

¹Cv value based on flow per 1 psi pressure drop through the valve.

ESBE Series VRG 3 & 4-Way Mixing & Diverting Valves

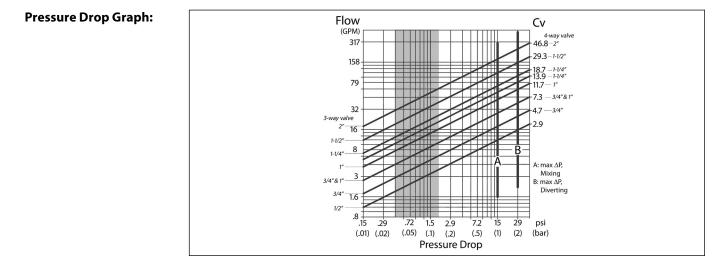


Ordering Information (Cont.):

Parts & Accessories

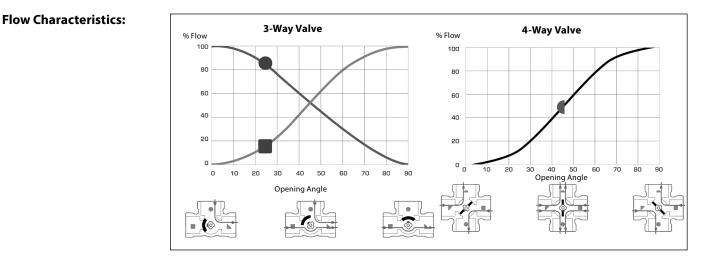
Code No.	Part #'s	Description
17006940	1 & 2	VRG valve knob & scale
17006900	3, 4, 6 & 8	Valve shaft & seal kit, 1/2" & 3/4" 3 & 4-way
17006910	3, 4, 6 & 8	Valve shaft & seal kit, 1″ 3 & 4-way
17006920	3, 4, 6 & 8	Valve shaft & seal kit, 1-½" & 1-¼" 3 & 4-way
17006930	3, 4, 6 & 8	Valve shaft & seal kit, 2" 3 & 4-way
193B1616	-	VRG mounting kit for Series 90 actuator
16000500	-	ARA600 motor series mounting kit (contains drive sleeve, pin, rotation indicator & mounting screw)

Technical Specifications:	Max. operating pressure	145psi (10 bar)				
	Max. operating temperature	230°F (1	10°C)			
	Min. operating temperature	-15°F (-10°C)				
		3-way	4-way			
	Max. differential pressure	Mixing: 14.5 psi (1bar) Diverting: 20psi (2bar)	14.5psi (1bar)			
	Leakage in % of flow (based on diff. pressure of 14.5psi (1 bar)	Mixing: <0.05% Diverting: <0.02%	<1.0%			
	Max. torque	<44lbf·in (<5Nm)				
	Allowable fluid	1) Water, 2) Glycol m	1) Water, 2) Glycol mixture, max. 50%			



ESBE Series VRG 3 & 4-Way Mixing & Diverting Valves





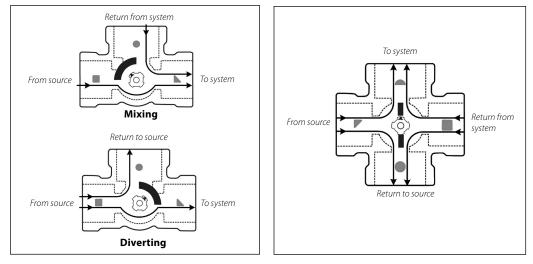
Piping Arrangement:

3-Way valves

- Ideal valves for mixing and diverting applications
- Reduces risk of low temperature water returning to boiler

4-Way valves

- Double mixing function, providing proportional mixing from source to system to source
- Reduces risk of low temperature water returning to boiler



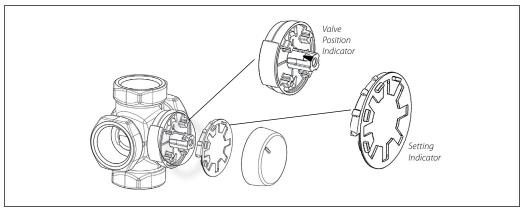
Each port of the VRG valve is stamped with an identifiable shape. These distinct stamped shapes provide a reference during the installation and trouble shooting of the valve.

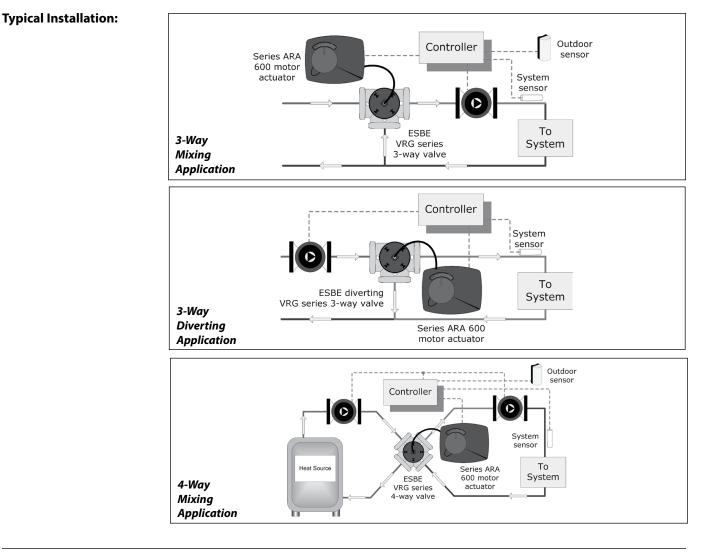
ESBE Series VRG 3 & 4-Way Mixing & Diverting Valves



Valve Position:

Located on the stem of the VRG is a position indicator in the shape of an arrow. This arrow correlates to the orientation of the internals of the valve. Depending on the required 90° travel of the valve from port to port, the setting indicator can be installed to reflect the direction of travel.

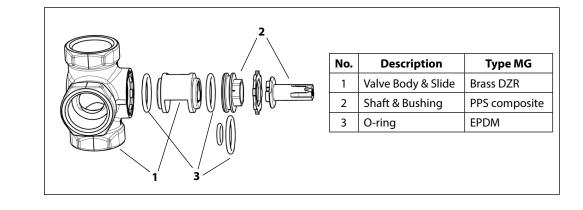




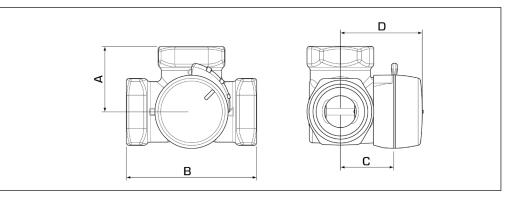
ESBE Series VRG 3 & 4-Way Mixing & Diverting Valves



Construction:



Dimensions:



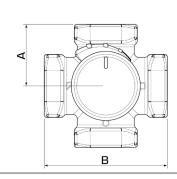
VRG 3-Way Valve, Series 131

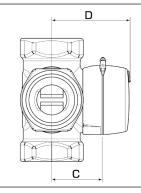
Code	Conne	ection	ŀ	4	E	c		D		Weight		
Number	Size	Туре	inch	mm	inch	mm	inch	mm	inch	mm	lb.	kg
193B1500	1⁄2″		1.42	36	2.83	72	1.26	32	1.97	50	0.88	0.40
193B1501	3⁄4″		1.42	36	2.83	72	1.26	32	1.97	50	0.95	0.43
193B1502	3⁄4″	NPT	1.42	36	2.83	72	1.26	32	1.97	50	0.95	0.43
193B1503	1″		1.61	41	3.23	82	1.34	34	2.05	52	1.54	0.70
193B1504	1″		1.61	41	3.23	82	1.34	34	2.05	52	1.54	0.70
193B1505	1-¼″		1.85	47	3.70	94	1.46	37	2.17	55	2.09	0.95
193B1506	1-1⁄2″		2.09	53	4.17	106	1.73	44	2.36	60	3.70	1.68
193B1507	2″		2.36	60	4.72	120	1.81	46	2.52	64	5.07	2.30

ESBE Series VRG 3 & 4-Way Mixing & Diverting Valves



Dimensions (Cont.):





VRG 4-Way Valve, Series 141

Code	Conn	ection	4	۹	E	3	С		D		Weight	
Number	Size	Туре	inch	mm	inch	mm	inch	mm	inch	mm	lb.	kg
193B1531	3⁄4″	NPT	1.42	36	2.83	72	1.26	32	1.97	50	1.15	0.52
193B1532	3⁄4″		1.42	36	2.83	72	1.26	32	1.97	50	1.15	0.52
193B1533	1″		1.61	41	3.23	82	1.34	34	2.05	52	1.76	0.80
193B1534	1-1⁄4″		1.85	47	3.70	94	1.46	37	2.17	55	2.38	1.08
193B1535	1-1⁄2″		2.09	53	4.17	106	1.73	44	2.36	60	4.17	1.89
193B1536	2″		2.36	60	4.72	120	1.81	46	2.52	64	5.62	2.55
193B1537	3⁄4″	Solder	2.44	62	4.88	124	1.26	32	1.97	50	1.15	0.52
193B1538	1″		2.56	65	5.12	130	1.34	34	2.05	52	1.76	0.80
193B1539	1-¼″		3.03	77	6.06	154	1.46	37	2.17	55	2.38	1.08

Danfoss can accept no responsibility for possible errors in printed materials and reserves the right to alter its products without notice. All trademarks in this material are property of the respective companies. Danfoss and Danfoss logotype are trademarks of Danfoss A/S. All rights reserved.



Danfoss

Toronto, ON Toll Free: 866-375-HVAC (4822) www.na.heating.danfoss.com

Danfoss

Baltimore, MD Toll Free: 866-375-HVAC (4822) www.na.heating.danfoss.com