ENGINEERING TOMORROW



VZH, 3rd generation of inverter scroll compressors

Advanced efficiency, precision cooling Design an HVAC system like no other

Stand out in the commercial HVAC and process cooling marketplace by boosting your unit performance and shortening development time with the Danfoss pre-qualified and manifoldable 4-26TR inverter packages.



Scanning this code will take you to nverterscroll.danfoss.com





Applying inverter scroll technology keeps getting easier

Now you can build the system you want to build — the way you want to build it. That's because VZH inverter scroll compressors from Danfoss give you more efficiency, precision, capacity and simplicity.

Choose VZH inverter scrolls when you want the best for commercial air conditioning and industrial cooling. They enable you to create the best systems for a wide range of applications in data centers, IT cooling, telecom facilities, offices, industrial and residential buildings.







Advanced efficiency:

As a leader in HVAC technology, Danfoss has developed the VZH inverter scroll compressor in response to environmental and energy challenges. It uses a brushless Interior Permanent Magnet (IPM) motor to give you higher efficiency. It is optimized for varying pressure ratios to deliver a high level of efficiency across a wide range of applications. A cooling solution optimized for low energy consumption and for power grid requirements.

Intermediate Discharge Valves (IDVs) in VZH 4-26TR models increase efficiency at low-pressure ratios, further increasing the part-load efficiency of both the compressors and the units.

Extended capacity:

With cooling capacities from 4-26TR with a single compressor, the VZH range offers the biggest capacity on the market. The VZH inverter scroll can operate from 25 to 100 RPS, for the 13-26 TR models, from 15 to 100 RPS for the 4-7 TR models and from 17 to 110 RPS for the 8.5-11 TR models. Furthermore, pre-qualified tandem capability extends the cooling capacity to 52 TR and a 7:1 stepless modulation.

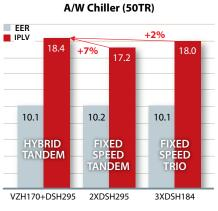
The pre-qualified compressor and drive package is fully integrated to get your product to market faster. Pick the capacity range you need for either chiller or rooftop applications.

A/A Rooftop (50TR)

Precise cooling:

An exact match to your cooling requirements exactly to control temperature and humidity is critical for the best comfort and process, data availability as well as product quality. This enhances the energy savings, providing a shorter payback time to the end user – in most cases, less than 3 years.

Performance comparison in 50TR Chillers and Rooftop



| VS Fans | 9.5% of CP-Pabs |
|---------|-----------------|
| Tc (FL) | 50°C / 122°F |
| Te (FL) | 3.2 °C / 37.8°F |

10.2 10.4 10.4 HYBRID FIXED SPEED TANDEM SPEED TRIO VZH170+DSH295 2XDSH295 3XDSH184

| VS Fans | 9.5% of CP-Pabs | | | |
|---------|-----------------|--|--|--|
| Tc (FL) | 50°C / 122°F | | | |
| Te (FL) | 9.7°C / 49.5°F | | | |

Variable-speed technology improves performance on otherwise poorly modulated systems, with rooftop units and chillers seeing the greatest benefits.

Source: IPLV system simulations with 1 circuit, run with Danfoss software.

4 to 52TR* fully modulated solutions for:

- Superior seasonal efficiency: up to 30% versus fixed-speed systems
- Precise load matching: down to +/- 0.3°C
- Faster time to market:
 up to 6 months faster, thanks to
 the pre-qualified compressor and
 drive packages and Danfoss's
 dedicated and experienced
 support team
- Extended modulation:
 4:1 or 7:1 turn down ratio depending on model
- Pre-qualified tandems:
 Pre-qualified, patented hybrid
 manifold configurations with
 fixed-speed compressors optimize
 performance and costs

*4-52 TR (15-183kW) @60Hz 4-47 TR (13-167kW) @50Hz

Reduce your time to market while increasing reliability

Danfoss offers a dedicated drive for Danfoss Inverter Scrolls for the Light Commercial and Commercial markets.

The perfect match of compressor and drive deliver a package from a single supplier that greatly reduces the qualification effort of the OEM, reducing the OEM's time to market. The end user can expect maximum product satisfaction because an expert team of Danfoss engineers, with years of variable speed compressor experience, developed the entire system.

Low in-rush current

Inverter logic ensures a soft start that reduces in-rush current, decreasing the impact on the power grid – and the electricity bill.

EMC compliance and small footprint

The frequency converter is designed with built-in harmonic filters, making it easy to install in the electrical panel while complying with industry standards.

Versatility

With a drive operating in up to 50°C of ambient temperature with no performance compromise, a conformal coating to protect the circuit boards and a large compressor operating envelope, this package can easily cover several applications in different parts of the world – even under extreme climate conditions.

User-friendliness

The drive's parameter interface is the same for both the small and large inverter series. This minimizes the servicing and implementation efforts. Besides, the user interface is available in 7 languages for increased user-friendliness.

More options:

- The frequency converter can operate as a master PID stand alone or as the slave of the unit controller.
- Optional graphic display and keypad - with on-board memory can be used to make parameter changes easily.
- Comprehensive input/output provide RS-485, analog, digital and USB interfaces*, supporting diagnostics, load monitoring and communication.
- Embedded modbus protocol.
- Danfoss MCT10 software allows integration and programming of inverter parameters from a Windows PC.
 - * USB interfaces for CDS 303 drive only.



New in 2020 MCX15/20B2

Danfoss revamps medium and large programmable controls and introduces variable-speed VZH compressor management.

Danfoss upgrades its MCX15B and MCX20B controllers with the introduction of the MCX15B2 and MCX20B2 controllers. Both models combine best-in-class connectivity and security.

New compressor control logic libraries further enhance the reliability and performance of our VZH inverter scroll compressors and facilitate their integration. The libraries include control of the operating map, oil management, and preconfigured Modbus control of the CDS drive.

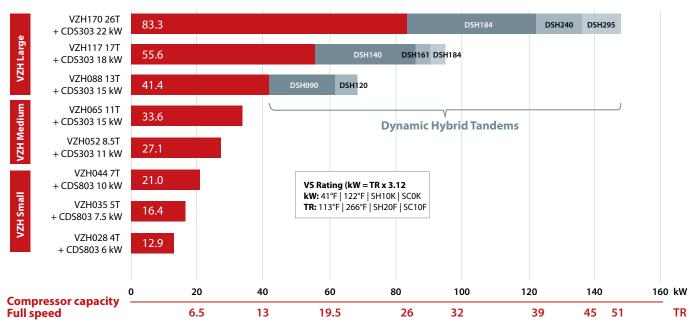
Do you want more information about the VZH inverter?

- 1. Sign up for your free e-lesson at learning.danfoss.com
- 2. Scan the QR-code for more technical information and case studies



Technical data

VZH compressor lineup - The largest in the market



Rating conditions @50Hz:

Maximum capacity:

100 RPS ARI

Minimum capacity:

15 RPS (VZH 028-044), 17 RPS (VZH 052-065) & 25 RPS (VZH 088-170) 44,6°F / 95°F / 11,1K / 8,3K (Part load)

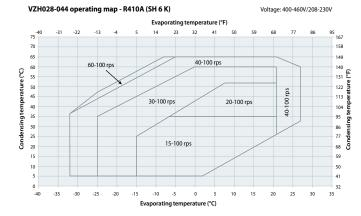
Stepless modulation

No 1 Compressor VZH modulation No 2 Compressor (single speed)

Operating envelopes (R410A-SH 6K)

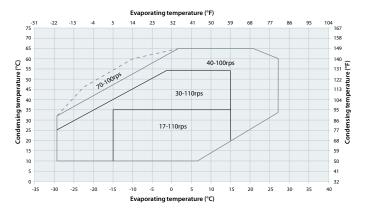
VZH 4-7 TR

(028-044)



VZH 8.5-11 TR

(052-065)



VZH have built-in Intermediate Discharge Valves (IDVs). IDVs adapt the effort of the motor and its energy consumption to the varying load thus improving the seasonal efficiency of air conditioning systems.

VZH 13-26 TR

(088-170)Te (°F) 95 167 -31 -13 5 14 32 41 50 23 68 158 70 149 65 60 131 55 122 50 113 45 ŝ 104 40 ĕ 25-100 rps 95 35 86 30 77 25 30-90 68 59 15 50 10 -35 -25 -20 -15 20 Te (°C)



For more information see the video





Technical data

| | | | | Cooling | | | Heating | | | |
|--------------|-----------------------|---------------|----------|---------------------|-----------------|--------------|-----------------------|-------|-----------------|--------------|
| VZH 4-7TR | | | Capacity | Capacity Efficiency | | | Capacity Efficiency | | ency | |
| Models | Speed | Conditions | TR | kW | EER [Btu/Wh] | COP [W/W] | Speed | kW | EER [Btu/Wh] | COP [W/W] |
| VZH028 | 15 RPS | Part load (1) | 0.71 | 2.5 | 17.17 | 5.03 | 30 RPS | 3.77 | 9.52 | 2.79 |
| | Full speed 100 RPS | ARI (2) | 4.15 | 14.6 | 9.59 | 2.83 | Full speed 100 RPS | 13.26 | 9.89 | 2.9 |
| | | EN12900 (3) | 3.67 | 12.9 | 9.18 | 2.71 | | | | |
| VZH035 | 15 RPS | Part load (1) | 0.91 | 3.2 | 21.97 | 5 | 30 RPS | 4.68 | 9.76 | 2.86 |
| | Full speed 100 RPS | ARI (2) | 5.26 | 18.5 | 10.17 | 3 | Full speed 100 RPS | 16.47 | 10.30 | 3.02 |
| | | EN12900 (3) | 4.66 | 16.4 | 9.72 | 2.87 | | | | |
| VZH044 | 15 RPS | Part load (1) | 1.20 | 4.2 | 20.68 | 5.14 | 30 RPS | 6 | 9.93 | 2.91 |
| | Full speed | ARI (2) | 6.77 | 23.8 | 10.44 | 3.06 | Full speed | 21.04 | 10.44 | 3.06 |
| | 100 RPS | EN12900 (3) | 5.97 | 21.00 | 10.00 | 2.93 | 100 RPS | | | |
| VZH 8.5-11TR | | | | | | | | | | |
| VZH052 | 17 RPS | Part load (1) | 1.64 | 5.80 | 21.18 | 6.20 | 40 RPS | 8.15 | 8.47 | 2.48 |
| | Full speed 110 RPS | ARI (2) | 8.67 | 30.50 | 10.09 | 2.96 | 100 RPS | 26.81 | 9.67 | 2.83 |
| | | EN12900 (3) | 7.70 | 27.05 | 9.74 | 2.85 | | | | |
| VZH065 | 17 RPS | Part load (1) | 2.02 | 7.10 | 21.13 | 6.19 | 40 RPS | 10.50 | 8.47 | 2.48 |
| | 110 RPS | ARI (2) | 10.75 | 37.80 | 10.21 | 2.99 | 100 RPS | 33.20 | 9.84 | 2.88 |
| | Full speed 110 RPS | EN12900 (3) | 9.56 | 33.62 | 9.93 | 2.91 | | | | |
| VZH 13-26TR | | | | | | | | | | |
| VZH088 | 25 RPS | Part load (1) | 4.11 | 14.45 | 21.81 | 6.39 | 25 RPS | 10.47 | 9.45 | 2.77 |
| | Full speed 100 RPS | ARI (2) | 13.42 | 47.21 | 10.20 | 2.99 | Full speed 100 RPS | 42.72 | 10.20 | 2.99 |
| | | EN12900 (3) | 11.90 | 41.85 | 9.79 | 2.87 | | | | |
| | 25 RPS | Part load (1) | 5.53 | 19.46 | 22.56 | 6.61 | 25 RPS | 13.70 | 10.00 | 2.93 |
| VZH117 | Full speed 100 RPS | ARI (2) | 17.89 | 62.93 | 10.50 | 3.08 | Full speed 100 RPS | 56.45 | 10.54 | 3.09 |
| | | EN12900 (3) | 15.85 | 55.75 | 10.10 | 2.96 | | | | |
| VZH170 | 25 RPS | Part load (1) | 8.05 | 28.32 | 22.11 | 6.48 | 25 RPS | 20.01 | 10.17 | 2.98 |
| | Full speed | ARI (2) | 26.19 | 92.11 | 10.85 | 3.18 | Full speed | 80.95 | 10.85 | 3.18 |
| | 100 RPS | EN12900 (3) | 23.15 | 81.41 | 10.44 | 3.06 | 100 RPS | | | |

RATING CONDITIONS:

- $\textbf{(1) Part load:} \ Evaporating \ Temp\ 7.2^{\circ}C; Condensing \ Temp\ 35^{\circ}C; Superheat\ 11.1K; Subcooling\ 8.3K$
- $\textbf{(2) ARI:} \ Evaporating \ Temp\ 7.2^{\circ}C; Condensing \ Temp\ 54.4^{\circ}C; Superheat\ 11.1K; Subcooling\ 8.3K$
- (3) EN12900: Evaporating Temp 5°C; Condensing Temp 50°C; Superheat 10K; Subcooling 0K
- (4) Heating mode: Evaporating Temp -7°C; Condensing Temp 50° C; Superheat 5K; Subcooling 5K. All data include drive losses.

NOTES: All data are for 380-480V Also available for 200-240V

Contact your local Danfoss sales office today to find out what your business can gain from working with the leader in variable speed technology.

Danfoss can accept no responsibility for possible errors in catalogues, brochures and other printed materials. Danfoss reserves the right to alter its products without notice. This also applies to products already on order provided that such alterations can be made without subsequential changes being necessary in specifications already agreed. All trademarks in this material are property of the respective companies. Danfoss and the Danfoss logotype are trademarks of Danfoss A/S. All rights reserved.