Datasheet

RET2000B-RF + RX1-S RF Digital Room Thermostat

Features



RET2000B-RF Digital Room Thermostat and RX1-S Single Channel Receiver provide installation convenience and location flexibility for your home heating control. This is combined with sleek modern design and high performing energy saving control in a feature packed RF thermostat.

Incorporating a generous, easy to read display that clearly shows the room temperature and output status of the thermostat and bright status indicators on the receiver. The backlit display is ideal for those with poorer eyesight or in locations which are dimly lit.

As well as standard on/off control the user can select to benefit from Danfoss chrono- proportional control. Normally set at installation although easy to change via a DIP switch this micro-processor based control system will deliver increased comfort and improved economy. When chrono-proportional mode is set, the thermostat introduces a fixed cycle rate on the system and then determines the duration of the On and Off periods within each cycle in proportion to load. The control algorithm used to determine the on/off periods uses a proportional + integral (PI) routine to eliminate offset normally associated with on/off or simple proportional control.

Danfoss

Chrono-proportional control significantly improves comfort and generally improves boiler efficiency by optimising water temperature.

The RET2000B-RF includes an input for a remote sensor. Configurable for either a remote air temperature sensor, floor limit sensor or window switch providing further control flexibility.

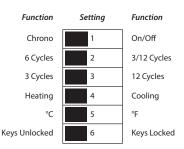
Additional features include settable upper and lower temperature limits as well as pushbutton lock to avoid tampering. If preferred the temperature display can also be set to show °F.

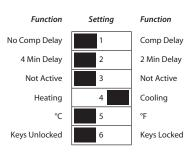
The RET2000B-RF also has the option to be set as a cooling thermostat, reversing the output logic and including compressor delay settings.

- Selectable Chrono Proportional or On/Off control
- User Set Upper and Lower Temperature Limits
- Output On Indication
- Remote Sensor Input
- Push Button Lock
- · Cooling Option with Compressor delay
- °C or °F Selectable Display

Installer Settings

Heating Control





Cooling Control

ErP Class

ERP Class				
	represented within this document are classified according to, and allow completion of, the Energy Rel. em Package fiche and the ErP system data label. ErP Labelling obligation is applicable from 26th Septe			
ErP Class	Product Function and ErP Description	Additional efficiency gain		
IV	TPI Room Thermostat, for use with on/off output heaters An electronic room thermostat that controls both thermostat cycle rate and in-cycle on/off ratio of the heater proportional to room temperature. TPI control strategy reduces mean water tem- perature, improves room temperature control accuracy and enhances system efficiency.	2%		



Datasheet

RET2000B-RF + RX1-S RF Digital Room Thermostat

Specifications and Ordering Information

Thermostat	RET2000B-RF
Ordering code - for set c/w single channel receiver	087N644400
Ordering code - without receiver	087N644300
Product line	03
Туре	Digital Thermostat
Power supply	2.5 - 3VDC (2xAA batteries)
Maximum range	30 meters
Operating frequency	433.92MHz
Setting temperature range	Heating 5-30°C Cooling 16-36°C
Operating temperature range	0-45°C
Battery lifetime	Min. 2 years
IP Rating	IP20
On/Off Control	Yes
Chrono-proportional control	Yes
Construction	EN60730-2-9
Dimensions (mm)	H84 x W84 x D37

Receiver	RX1-S
Ordering Code	087N777300
Number of Channels	1
Power Supply	230Vac +/-15% 50/60Hz
Output Relay	SPDT type 1B
Relay Rating	3A (1) at 230Vac
IP Rating	IP40
Construction	EN60730-1
Dimensions (mm)	H84 x W84 x D28

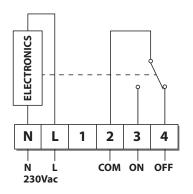
Product Conversion Table

New Part	Can Replace
RET2000B-RF + RX1-S	RET B-RF + RX1
will require changing	with RET B-RF + RX1, in case of replacement both thermostat and receiver . The RET2000B-RF and RX1-S can also be purchased seperately and paired
at installation	

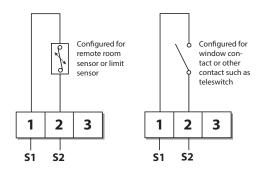
(3) Ensure there are no large metal objects between the thermostat and receiver as this will interfere with the RF signal

Wiring Details

RX1-S



RET2000B-RF Remote Sensor Input



Danfoss Ltd.

Ampthill Road Bedford MK42 9ER Tel: 01234 364621 Fax: 01234 219705 Email: ukheating@danfoss.com Website: www.heating.danfoss.co.uk

Danfoss can accept no responsibility for possible errors in catalogues, brochures, and other printed material. Danfoss reserves the right to alter its products without notice. This also applies to products already on order provided that such alterations can be made without subsequential changes being necessary in specifications already agreed. All trademarks in this material are property of the respective companies. Danfoss and the Danfoss logotype are trademarks of Danfoss A/S. All rights reserved.